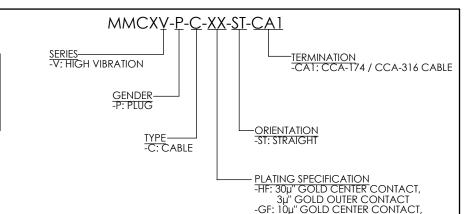
REVISION A

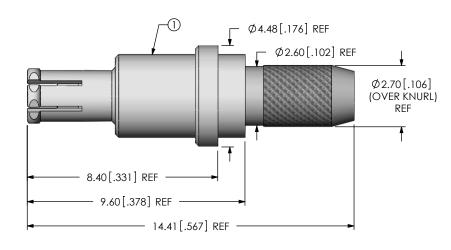
DO NOT SCALE FROM THIS PRINT

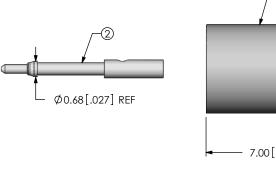
THIS PRODUCT MANUFACTURED WITH LEAD-FREE PROCESSING

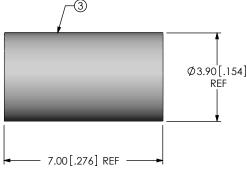
DESIGNED & DIMENSIONED IN MILLIMETERS[INCHES]

TABLE 1			
ПЕМ	COMPONENT	-HF	-GF
1	SUB ASSEMBLY	SUB-MMCXV-P-C-FF-ST-CA1	SUB-MMCXV-P-C-FN-ST-CA1
2	PIN	MMCXV-P-C-H-ST-CA1-PIN	MMCXV-P-C-G-ST-CA1-PIN
3	FERRULE	MCX-FER-001-F	MCX-FER-001-N









(SEE TABLE 1)

3µ" GOLD OUTER CONTACT, 100µ" NICKEL REMAINING PARTS

NOTES:

- 1. (C) REPRESENTS A CRITICAL DIMENSION.
- PRODUCT TO BE PACKAGED PER PACKING STANDARD CO-HD-WI-3040-M. TRAY: TY-SMA001-1 COVER: TY-SMA001-2
- 200 PARTS PER TRAY (2 PARTS PER POCKET).

 3. PIN & FERRULE TO BE PACKAGED SEPARATELY.

UNLESS OTHERWISE SPECIFIED,
DIMENSIONS ARE IN MILLIMETERS.
TOLERANCES ARE:
DECIMALS ANGLES

X.X: ±0.3 [.01] 5° X.XX: ±0.13 [.005] X.XXX: ±0.051 [.0020] PROPRIETARY NOTE

THIS DOCUMENT CONTAINS INFORMATION
CONFIDENTIAL AND PROPRIETARY TO
SAMTEC, INC. AND SHALL NOT BE REPRODUCED
OR TRANSFERRED TO OTHER DOCUMENTS OR
DISCLOSED TO OTHERS OR USED FOR ANY
PURPOSE OTHER THAN THAT WHICH IT WAS
OBTAINED WITHOUT THE EXPRESSED WRITTEN
CONSENT OF SAMTEC, INC.

MATERIAL: DO NOT SCALE DRAWING SHEET SCALE: 6:1

SHELL: BeCu CABLE BODY, PIN, FERRULE: BRASS INSULATOR: PTFE



520 PARK EAST BLVD, NEW ALBANY, IN 47150 PHONE: 812-944-6733 FAX: 812-948-5047 e-Mail info@SAMTEC.com code 55322

DESCRIPTION

description: MMCXV ST PLUG FOR CCA-174 / CCA-316 HIGH VIBRATION, 50 OHM

MMCXV-P-C-XX-ST-CA1

BY: ALVIN W 10/07/2011 SHEET 1 OF 2

